



Guanajuato

June 2024



30,607 km²

of surface area, 1.6% of the national territory

46 Municipalities

West Region









Economically Active Population (EAP) (Mar. 2024)



vears

Average age of population (Dec. 2020)



Average of

schooling

(2022-2023)

3.1% With respect to

the FAP

Unemployment rate (Mar. 2024)

Source: INEGI-SEP



6.8 million people (Projected to 2030)

6.3 million people

(Mar. 2024)

Source: INEGI





Mexican talent in higher education

21,374 Graduates (2022-2023)

9.559 STEM fields graduates

Institutions

7,614 Engineering, manufacturing and construction 1,347

Information and communication technologies

Natural sciences, mathematics and statistics



Railroads 1,075 km in length (2021)

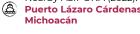
Highways 13.855 km in length (2022)

45 Industrial Parks (2023)

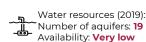
Concessionaires: Kansas City Southern de México, S.A. de C.V. Ferrocarril Mexicano, S.A. de C.V.

2 International airports (2022) Passenger capacity: 1,634,211 Load capacity: 4,438,080 kg

Nearby ASIPONA (2022): Puerto Lázaro Cárdenas,







Households with internet access (2022): 65.0 %

Types of customs: Indoor



Nuevo Laredo 901.6

Ciudad Juárez 1,473.1

Tijuana 2,594.0

Source: SICT-INEGI



Universidad

Tecnológica de León

1,595



Universidad de Guanajuato

1,114



Universidad Virtual del Estado de Guanaiuato

868

Engineering, manufacturing and construction

graduates and postgraduates:



Manufacturing and processes



283 Architecture and construction

Mechanical, electrical, electronic engineering, chemical and related professions

Source: ANUIES (2022-2023 school year)



Tel: +52 (55) 57 29 91 00





Guanajuato

June 2024



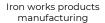
MSMEs



- Micro 254,904
- Small 14,460
- 271,988 enterprises
- Medium-sized 2,624

Vocations aligned to industrial policy







Machinery and equipment repair and maintenance



Parts machining for general purpose machinery and equipment

Potential sectors



Cultural and sporting recreation services



Construction



Transportation, postal services and warehousing

Source: Data MX



Foreign trade



4,594 M USD

International purchases



5,098 M USD

International sales

Main indicators

Source: INEGI - DENUE (Mar. 2024)

5 GDP position

\$ 58 B USD at market prices (Dec. 2022)

\$ 9,196

USD of GDP per capita (Dec. 2022)

4.7 %

National GDP



1.4%

Economic activity growth (Dic. 2023)



Position by economic arowth (Dic. 2023)

Source: INEGI

Main export sectors



M USD

Road vehicles. parts and accessories



435 M USD

Vegetables, plants, roots and tubers



M USD

Mechanical machinery and appliances, and parts

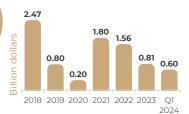
Source: SE, Merchandise Trade Balance of Mexico (Mar. 2024)

Foreign Direct Investment

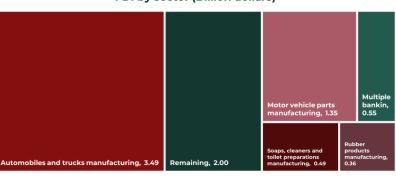
Historic FDI (2018-Q1 2024)

8.23 (BUSD) Top 3 by investment origin country first quarter of 2024

1 Japan 3.11 B U S D 2 U.S.A. 2.18 B U S D 3 Spain 1.09 B U S D



FDI by sector (Billion dollars)



Source: SE (Mar. 2024)